### **More Cases**

Slide to a realm where space knows no bounds—our custom lift and slide doors with ADA-compliant ease of access. Our case studies showcase a symphony of ultra-wide dimensions that invite daylight into your sanctuary, effortlessly merging the indoors with the outdoors. These doors encapsulate a living concept that celebrates not just a passage, but a dialogue between personal havens and the world beyond.











# **CONTACT US**

Official Website: www.magnoliadoors.com/duralumi Email: sales@ams-gr.com Phone: (210) 366 0490 / 0491

### **US Office**

302 E Nakoma Dr, San Antonio, TX 78216



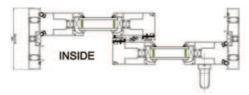


### Product Presentation

Duralumi Slimline series boasts the sleek sophistication of narrow edge profiles combined with the uncompromising strength of 6063-T5 aluminum. With a visible profile width of only 85mm, these doors deliver expansive views and an abundance of natural light without sacrificing thermal performance or durability.




### OUTSIDE



# Handle Bar & **Hardware Systems**

German-imported brands' hardware systems, including the track and the wheels, can withstand up to 300kg in normal conditions and resist burst forces up to 400kg, ensuring your entryway's security against external pressures.



### **Openign Ways**

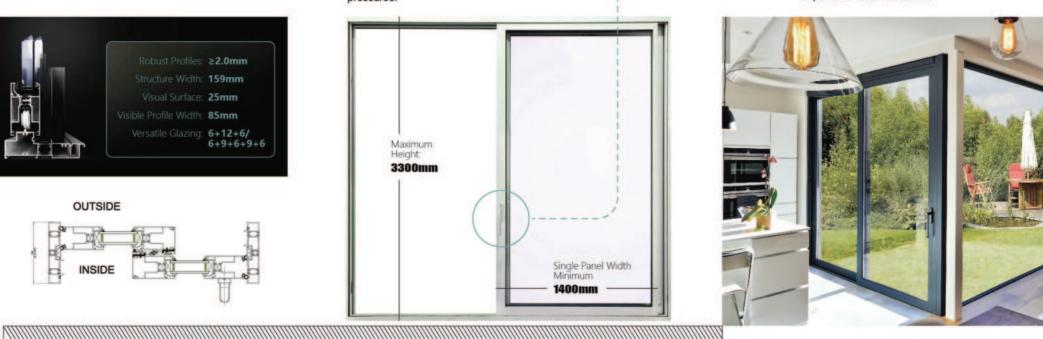


#### Pull the hand up

Sliding doors create a distance from the track, allowing for smoother sliding

### Hold handle down

Sliding doors sit on rails to hold the doors in place for better insulation



## The hidden drainage system

The hidden drainage system is a testament to our commitment to both form and function. Comprising aluminum drain pipes and discreet drainage channels, this system effectively manages water runoff, ensuring durability and maintaining the pristine condition of your space.

#### **Aluminum Drain Pipes:**

Crafted from high-quality aluminum, these pipes offer superior corrosion resistance, ensuring long-term functionality and aesthetic appeal.

